

Table of contents

| 03 | Introduction | 16 | Grid social media |
|----|---------------------------------|----|---------------------------------|
| 04 | Visual composition | 16 | Square layout not following |
| | | | the European Commission Charter |
| 05 | Typography | 17 | Square layout following |
| 07 | Colours | | the European Commission Charter |
| 08 | Composition of the list | 18 | 16:9 layout not following |
| | | | the European Commission Charter |
| 09 | Gradient | 19 | 16:9 layout following |
| 10 | Grid Vertical poster | | the European Commission Charter |
| 10 | Layout not following | 20 | Circle visual |
| | the European Commission Charter | 20 | Position |
| 11 | Layout following | 22 | Treatment |
| | the European Commission Charter | 77 | Furnished |
| 12 | Grid Horizontal poster | 23 | Examples |
| 12 | Layout not following | 24 | Vertical poster |
| 12 | | 27 | Horizontal Poster |
| | the European Commission Charter | 29 | Roll up |
| 13 | Layout following | 30 | Static post |
| | the European Commission Charter | 32 | Stories |
| 14 | Grid Roll up | 33 | Animated post |
| 14 | Layout not following | 34 | Contact |
| | the European Commission Charter | | |
| 15 | Layout following | | |
| | the European Commission Charter | | |

Introduction

At Erasmus+ we all have different beginnings.
Filled with worries, dreams and hidden possibilities,
That we turn into endless opportunities
And entirely new beginnings.

Beginnings of boundless cultural enrichment, Unforgettable learning experiences, And unique chances to work together.

Beginnings of unexpected friendships, impactful exchanges And once-in-a-lifetime memories.

Beginnings that are creating new paths Towards an inclusive, greener and digital Europe.

Here, no matter how you begin, you will go further than you thought.

Erasmus+ Enriching lives, opening minds.

Visual composition

Each key visual showcases a specific sector that is part of Erasmus+. The sector at hand is highlighted in the list at the bottom of the page.

The visual composition consists of two juxtaposed pictures. The photos are arranged to be visually in line with each other. While the circle highlights an Erasmus+ situation in the future, the background picture depicts the person's present or past before starting the programme.

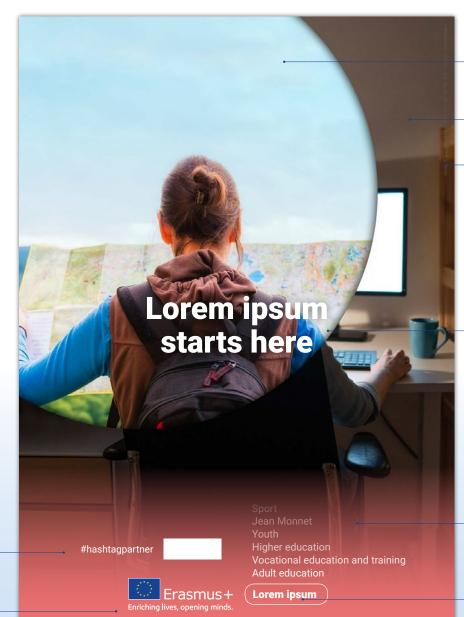
Some guidance on choosing images:

When creating the visuals, a fair balance in terms of gender, age, nationality and race. Individual and group visuals are equally relevant depending on the sector that is highlighted. While the photography used is meant to reflect the multiple facets of Erasmus+, the style of the photography needs to stay the same across all visuals. The photos should feel as natural and real as possible.

Ensure you have all of the necessary rights / permissions / licenses to use the chosen images and apply the required attribution if needed.

Partner information (optional)

Erasmus+ signature



Picture reflecting the program

Picture depicting the present or past

Picture credits

Headline

List of all other sectors

Sector represented in the visual

Typography

When the layout follows the **charter of the European Commission**, the use of EC SQUARE SANS PRO is mandatory.

When the layout **doesn't follow the charter of the European Commission**, the use of Roboto is mandatory.

Roboto can be downloaded on google font website (https://fonts.google.com/specimen/Roboto).

EC Square Sans Pro Light EC Square Sans Pro Light Italic

EC Square Sans Pro EC Square Sans Pro Italic

EC Square Sans Pro Medium
EC Square Sans Pro Medium Italic

EC Square Sans Pro Bold Italic

EC Square Sans Pro Extra Black
EC Square Sans Pro Extra Black Italic

Roboto Light Roboto Italic

Roboto Regular Roboto Italic

Roboto Medium
Roboto Medium Italic

Roboto Bold
Roboto Bold Italic

Roboto Black Roboto Black Italic

Typography





Roboto Black

Roboto regular

Roboto regular

Roboto Black

Colours

We decided to not attribute a colour to each sector.

The categorisation will go through the list.

The colour may vary in accordance with the topic, in order to intensify it.

I.e.: A green colour could be used for a youth project on sustainability. The colour associations are solely suggestions.





| EO EWRTEW RTOF | EU EMBLEM YELLOW | ERASMUS+ BLUE |
|-------------------------------------|------------------|--|
| | | |
| C100 M80 Y0 K0 | CO MO Y100 KO | C 100 M 31 Y 0 K 0 |
| R 0 G 68 B 148 | R255 G237 B0 | R 0 G 127 B 200 |
| #004494 | #FFEDOO | #007fc7 |
| | | |

| C 83 M 1 Y 0 K 0 | R 0 G 127 B 200 | #007fc7 |
|--|--|----------|
| C 100 M 27 Y 10 K 56 | R 0 G 75 B 108 | #004a6c |
| C 80 M 80 Y 0 K 0 | R 100 G 52 B 200 | #6434c8 |
| C 62 M 0 Y 30 K 0 | R 94 G 191 B 190 | #5dbfbe |
| C 3 M 68 Y 47 K 0 | R 232 G 111 B 111 | #e86f6f |
| C 65 M 16 Y 96 K 2 | R 104 G 159 B 56 | #689f38 |
| C 0 M 45 Y 87 K 0 | R 245 G 158 B 45 | #ff59d2d |

Composition of the list

The list comprises the seven sectors that are part of the Erasmus+ programme. The encircled sector is the one that is highlighted in the visual.



Gradient

Gradient composition

Start point 15%
End point 100%
Mix point 65 %

Gradient composition

Start point 0% End point 100% Mix point 50 % **Higher education**

Vocational education and training

School education

Adult education

Sport


Youth

Jean Monnet

Grid vertical poster

Layout not following the European Commission charter

For all posters that follow the DIN standard (A4, A3, A2, A1 and A0), the layout proportions are the same. The EU emblem is 1/14 the width of the document.



8Y

Grid Vertical poster

Layout following the European Commission charter

If the communication comes from the European Commission, the layout has to respect the European Commission charter.

https://ec.europa.eu/info/sites/info/files/graphic_charter_nov_2017.pdf

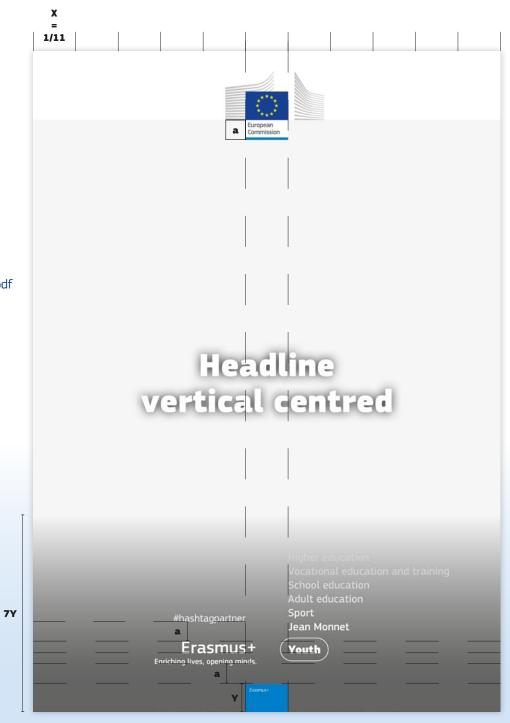
Header and Footer Colour

The header and the footer colour should be the following blue:



Erasmus+

C100 M31 Y0 K0 R0 G127 B200 #007fc7



Grid Horizontal poster

Layout not following the European Commission charter

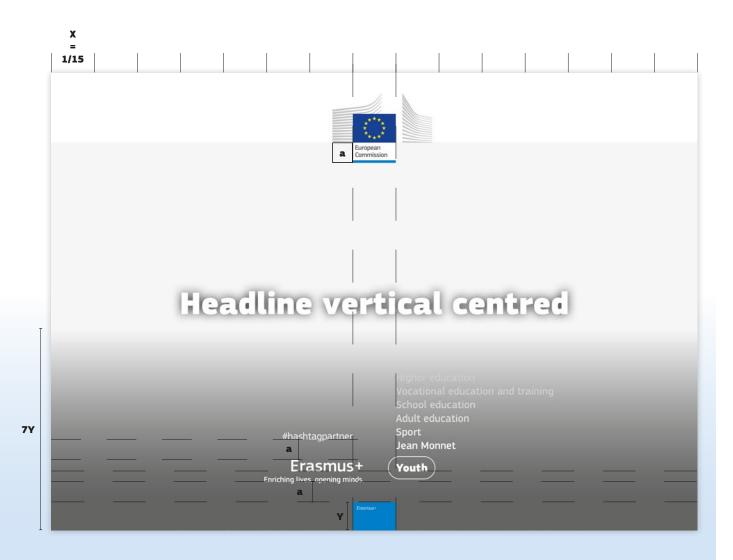
For all posters that follow the DIN standard (A4, A3, A2, A1 and A0), the layout proportions are the same. The EU emblem is 1/20 the width of the document.



Grid Horizontal poster

Layout following the European Commission charter

For all posters that follow the DIN standard (A4, A3, A2, A1 and A0), the layout proportions are the same. The EU emblem is 1/20 the width of the document.



Grid roll up

Layout not following the European Commission charter



8 Y

3 Y

Grid roll up

Layout following the European Commission charter

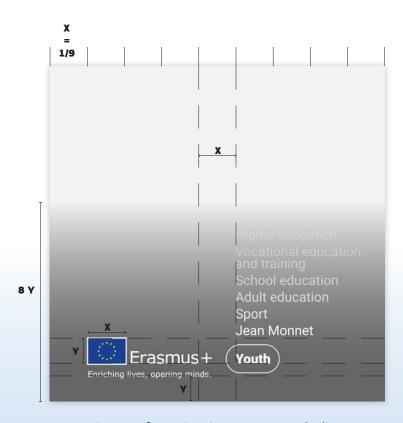


6Y

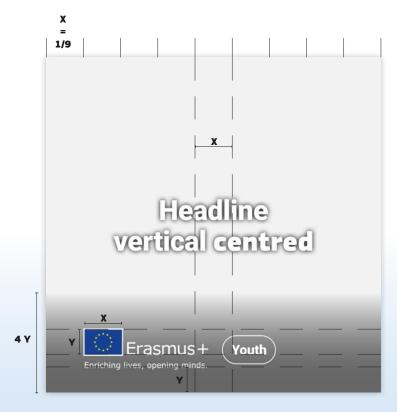
2,5 Y

Square layout not following the European Commission charter

Used on post, animated and static.



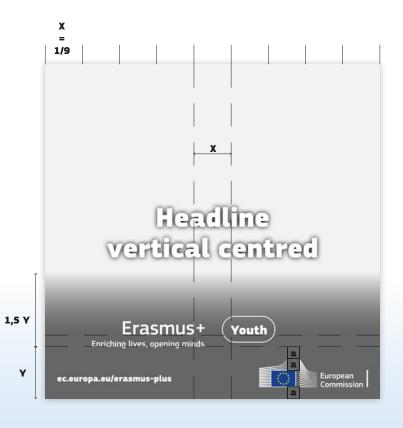
In case of an animation, you can use the list



In case of a static post, please use the signature without the list

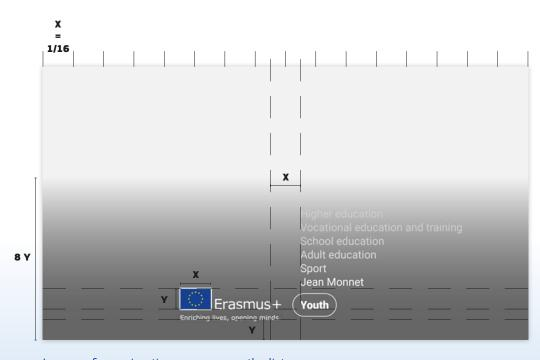
Square layout following the European Commission charter

Used on post, animated and static.

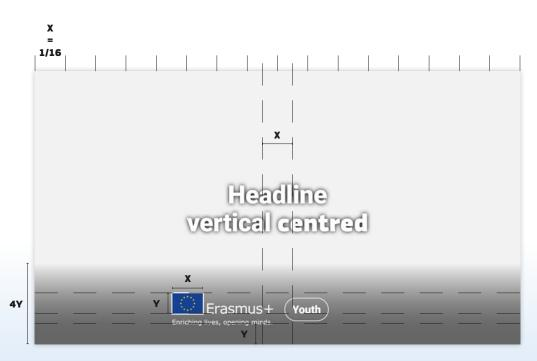


16:9 layout not following the European Commission charter

Used on video and post.



In case of an animation, you can use the list



In case of a static post, please use the signature without the list

16:9 layout following the European Commission charter

Used on video and post.




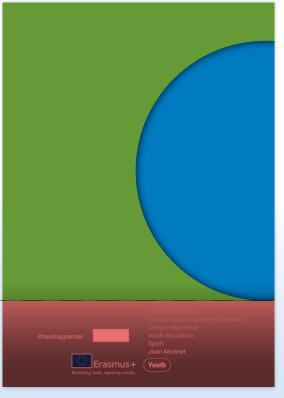
In case of a static post, please use the signature without the list


Circle visual

Position

The circle visual doesn't have a fixed size, but has a limited zone where it can be positioned. The green zone is the part where the circle visual can be placed.



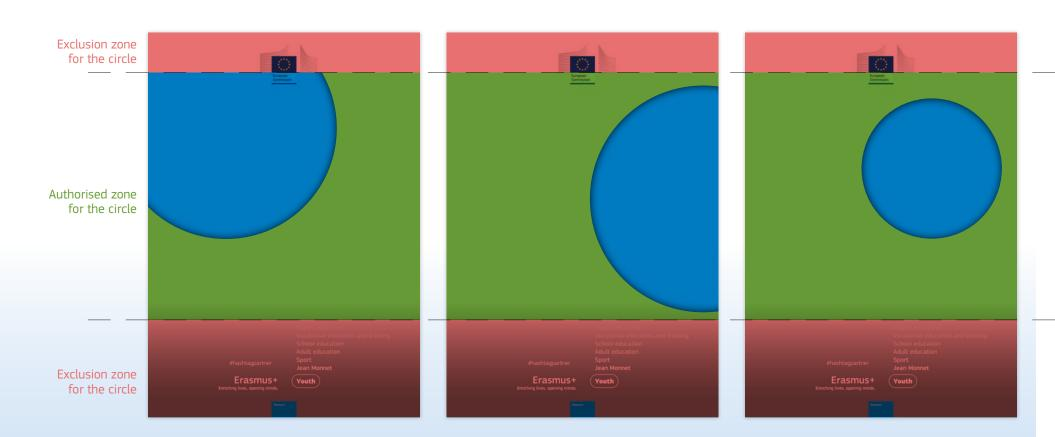




Circle visual

Position

If the layout has to respect the European Commission charter, the zone is restricted by the Header.




Circle visual

Treatment

The circle is treated with an internal shadow.

This shadow is composed of black 100% opacity in product and no shift.

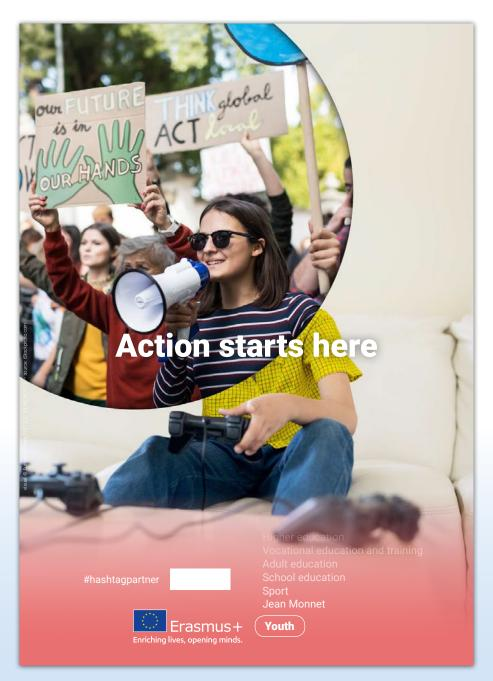
The circle's size may vary according to the picture inside.



Examples

Poster

DIN format vertical not following the European Commission charter



Youth

Poster

DIN format vertical not following the European Commission charter







School education Sport Vocational education and training

Poster

DIN format vertical following the European Commission charter







Jean Monnet

Horizontal posters

DIN format Horizontal not following the European Commission charter



Higher education

Horizontal posters

DIN format Horizontal following the European Commission charter



Vocational education and training

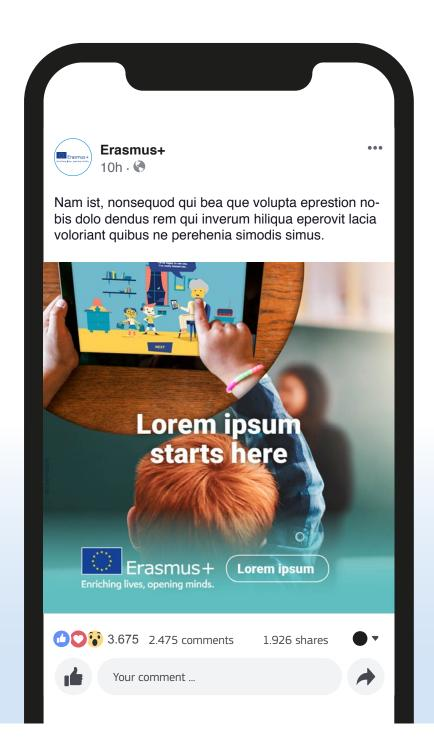
Roll up





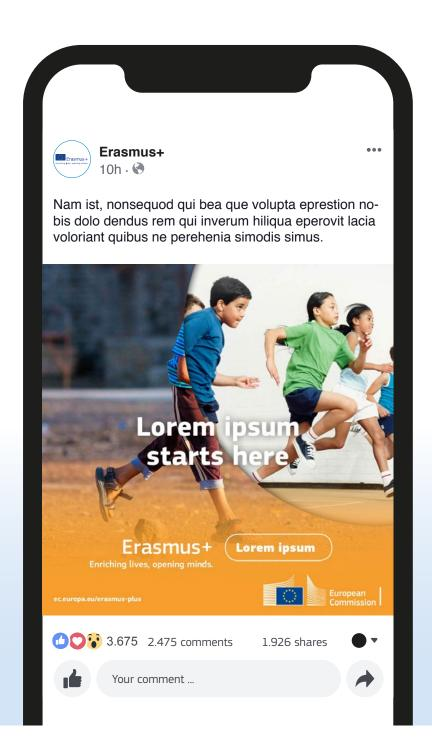
Static post

Square format not following the European Commission charter



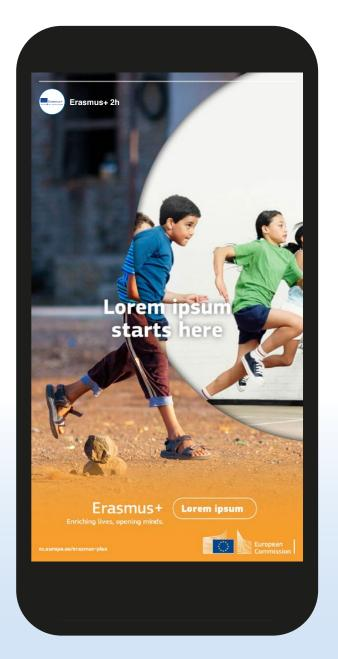
Static post

Square format following the European Commission charter



Stories





Animated post

Square format following the European Commission charter













Contact

For futher information about these Erasmus+ visual guidelines, please contact by e-mail: eac-na-communication@ec.europa.eu or eac-graphic@ec.europa.eu

To find this charter and download resources, go to: https://ec.europa.eu/programmes/erasmus-plus/promotional_en

